
# Pack Like a Pro: Crucial Items for Your Next Vacation, According to Dad

As a seasoned dad, I've learned a thing or two about packing for family vacations. Over the years, I've made my share of mistakes, forgetting everything from sunscreen to toilet paper. But I've also learned a lot about what items are truly essential for a smooth and enjoyable trip.

In this article, I'll share my hard-earned wisdom with you. I'll cover everything from the basics, like clothing and toiletries, to the more unexpected items that you might not think of. So whether you're planning a road trip or a flight to a faraway land, read on for my top tips on packing like a pro.



Family Road trip planning Guide : One vacation and Dad's lessons learned for packing crucial items most people forget during travel with Kids and Pets, plus advice to make sure everyone has fun by Bradley Blake

🚖 🚖 🚖 🚖 4 out of 5				
Lang	uage	;	English	
File s	size	;	1542 KB	
Text-	to-Speech	;	Enabled	
Scree	en Reader	;	Supported	
Enhanced typesetting: Enabled				
X-Ra	У	;	Enabled	
Word Wise		;	Enabled	
Print length		;	39 pages	
Lending		;	Enabled	

DOWNLOAD E-BOOK

#### The Basics

Let's start with the basics. These are the items that you'll need for any vacation, regardless of where you're going or how long you'll be there.

- Clothing: Pack a mix of comfortable and dressy clothes, depending on your destination and activities. Don't forget to include pajamas and underwear.
- Toiletries: Pack all of your essential toiletries, including shampoo, conditioner, body wash, deodorant, and toothpaste. If you're flying, be sure to pack travel-sized containers to comply with TSA regulations.
- Medications: If you take any medications, be sure to pack enough for your entire trip. Also, pack a small first-aid kit with basic supplies like bandages, antiseptic wipes, and pain relievers.
- Documents: Make copies of your passport, driver's license, and travel insurance policy. Store the copies separately from the originals in case they get lost or stolen.
- Electronics: Pack your phone, charger, camera, and any other electronics you'll need. Don't forget to bring adapters if you're traveling internationally.
- Money: Bring a mix of cash and credit cards. It's also a good idea to notify your bank that you'll be traveling so they don't freeze your account for suspicious activity.

#### The Unexpected

In addition to the basics, there are a few unexpected items that I always pack for family vacations.

- Snacks: Pack a variety of snacks for the car ride or plane trip. This will help keep everyone from getting hungry and cranky.
- Entertainment for the kids: Pack books, games, and movies to keep the kids entertained during downtime. If you're flying, download some apps or games on their devices.
- First-aid kit: Pack a small first-aid kit with basic supplies like bandages, antiseptic wipes, and pain relievers.
- Sewing kit: A small sewing kit can come in handy for quick repairs to clothing or gear.
- Multi-tool: A multi-tool can be useful for a variety of tasks, from opening cans to fixing minor repairs.
- Flashlight: A flashlight is essential for power outages or late-night walks.
- Whistle: A whistle can be used to signal for help in an emergency.

#### **Packing Tips**


Now that you know what to pack, here are a few tips to help you pack like a pro.

- Start early: Don't wait until the last minute to pack. This will give you
  plenty of time to gather everything you need and avoid forgetting
  anything important.
- Make a list: Make a list of everything you need to pack. This will help you stay organized and avoid forgetting anything.

- Pack light: Don't overpack. The less you pack, the easier it will be to travel and the less likely you are to lose anything.
- Use packing cubes: Packing cubes are a great way to organize your belongings and save space in your suitcase.
- Roll your clothes: Rolling your clothes instead of folding them will save space and reduce wrinkles.
- Leave some room for souvenirs: Don't pack your suitcase too full.
   Leave some room for souvenirs so you can bring home a piece of your vacation.

Packing for a family vacation can be a daunting task, but it doesn't have to be. By following these tips, you can pack like a pro and ensure that you have everything you need for a smooth and enjoyable trip.


So what are you waiting for? Start packing today!



Family Road trip planning Guide : One vacation and Dad's lessons learned for packing crucial items most people forget during travel with Kids and Pets, plus advice to make sure everyone has fun by Bradley Blake

🚖 🚖 🚖 🚖 4 out of 5				
Language	: English			
File size	: 1542 KB			
Text-to-Speech	: Enabled			
Screen Reader	: Supported			
Enhanced typesetti	ng : Enabled			
X-Ray	: Enabled			
Word Wise	: Enabled			
Print length	: 39 pages			
Lending	: Enabled			





## Mathematician's Odyssey to Uncover the Origins of Numbers

In his captivating new book, Mathematician's Odyssey, acclaimed author and mathematician Dr. Alex Bellos embarks on an extraordinary journey to unravel...



Bundle Ultimate

Airbnb Business

Box Set to

### Unlock the Power of Profiting Without Property: Your Guide to Building Passive Income and Financial Freedom

Are you ready to embark on a journey towards financial independence and unlock the potential for passive income streams? This comprehensive guide will equip...